ENHANCED REVERSIBLE IMAGE DATA HIDING BASED ON BLOCK HISTOGRAM SHIFTING AND PADHM

Aditya Kumar Dubey¹, Ravindra Gupta², CSE Department, Sarvepalli Radhakrishnan University, Bhopal, India; ¹aditya.dubey2306@gmail.com; ²ravindra_p84@redffmail.com

Abstract: - Due to the enhanced digital media on the web, information security and privacy protection issue have attracted the eye of information communication. Information hiding has become a subject of sizable importance. Currently each day there's very big drawback of information hacking into the networking space. There is variety of techniques offered within the trade to overcome this drawback. So, information hiding within the encrypted image is one in all the solutions, however the matter is that the original cover can't be losslessly recovered by this system. That's why recently; additional and additional attention is paid to reversible information concealing in encrypted pictures however this technique drawback low hardiness. A completely unique technique is planned by reserving for embedding information before encoding of the image takes place with the offered algorithmic rule. Currently the authentic person will hide the information simply on the image to produce authentication. The transmission and exchange of image additionally desires a high security. This is the review paper regarding this reversible information hiding algorithms obtainable. As a result, because of histogram enlargement and bar graph shifting embedded message and also the host image may be recovered dead. The embedding rate is enhanced and PSNR magnitude relation using novel technique.

Keywords:— Reversible Data Hiding, Image Encryption, Image Decryption, Histogram Shifting, Data Hiding, Image Recovery, PSNR.

I. INTRODUCTION

Data hiding within the encrypted pictures by allocating memory before cryptography is used to recover the first cover with none loss & errors. It's primarily utilized in the medical metaphors, military metaphors and law forensics, wherever no distortion of the first image is allowed. In this, the terribly initiative applied is to order the memory area into the image for information embedding. It's useful as a result of it saves the time for making area for information on time. Then the image cryptography is stepped within which the information is embedding. There is range of strategies for the image cryptography like image partition within which image is split into 2 elements. Then part 1st is reversibly embedded into the part second. That's least important bits are embedded 1st partially second [1]. Reversible information hiding Techniques as once information is embedded into the image then the standard of image get disturbed. Therefore it's expected that once the info extraction the

image quality ought to be maintained similar to the first image. However that image contains some distortions. With regard of distortion in image, Kalker and Willems established a rate-distortion copy for RDH, through that they showed the rate-distortion bounds of RDH for while not memory covers and planned a algorithmic code development that, however, doesn't move towards the sure [2]. Here used the secret writing and decryption. Information hiding may be a technique for embedding info into covers like image, audio, and video files, which might be used for media notation, copyright protection, integrity authentication, covert communication, etc. Most information concealment strategies introduce messages into the duvet media to come up with the marked media by solely modifying the smallest amount important a part of the cover and, thus, ensure sensory activity transparency. The embedding method can sometimes introduce permanent distortion to the cover, that is, the first cowl will ne'er be reconstructed from the marked cover. However, in some applications, like medical representational process, military representational process, and law forensics, no degradation of the first cover is allowed. In these cases, we'd like a special reasonably information concealment methodology, that is named as reversible information hiding (RDH) or lossless information hiding, by that the first cover may be lossless restored once the embedded message is extracted.

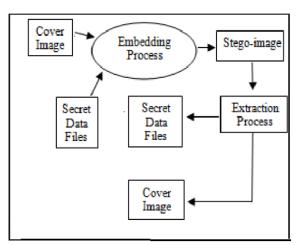


Figure 1 Reversible information hiding method

Fig.1 shows easy model of Reversible information hiding (RDH) Message this could be done by choosing an encoding key that is use to encode the initial data once encrypting the data or information hiding secret is used and this information hiding secret is embedded on the encrypted

data with the assistance of information hider block and this encrypted information containing embedded data is forward the channel .This will received by image decoding which will decode the received information and by this decode data the initial data is extracted by activity the reverse operation by using an equivalent encode key. Reversible information hiding is mostly supported 2 technologies: distinction growth (DE) [3, 4] and bar graph shifting (HS) [5, 6].

Histogram Shifting

Data hiding technique supported bar graph shifting is used to insert information in cover media by shifting the bar graph of image. This method detects peak and 0 points within the bar graph. By shifting these peak and 0 points information is embedded. It provides high information hiding capability with low distortion. The input image is split into blocks. Shifting of bar graph is finished on every block. Because of that information hiding capability is increased and visual quality is improved further. Embedding image at intervals blocks is a lot of in quantity as compared with embedding at intervals one image. This method doesn't permit overflow and underflow drawback that's grayscale exceeds on top of 255or falls below zero. [7].

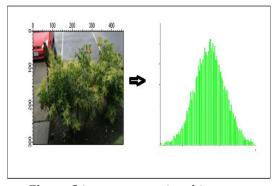


Figure 2 image convert into histogram

II. RELATED WORK

In Ashwind S et al. [8] a Novel method is proposed by reserving room before encryption with a traditional RDH algorithm. It maintains the excellent property that the original image can be lossless recovered after embedded data is extracted while protecting the image content's privacy. An algorithm on Reversible Data Hiding on images and data, not only enhances the data transmission but also data security

In Li. Ming et al. [9], the hidden data is embedded in the encrypted image without data expansion is the principle of designing the homomorphic cryptosystem. In addition, histogram shifting algorithm provides a real reversibility.

X. Zhang et al. [10] proposed a novel scheme for separable reversible data hiding which is made up of image encryption, data embedding and data-extraction/imagerecovery phases. The content owner encrypts the original uncompressed image using an encryption key to produce an encrypted image. Then, the data-hider compresses the least significant bits of the encrypted image using a data-hiding key to create a sparse space to accommodate the additional data. At the receiver side, the data embedded in the created space can be easily retrieved from the encrypted image containing additional data according to the data-hiding key. Since the data embedding only affects the LSB, a decryption with the encryption key can result in an image similar to the original version. When using both of the encryption and datahiding keys, the embedded additional data can be successfully extracted and the original image can be perfectly recovered by exploiting the spatial correlation in natural image. Following figure shows the three cases at the receiver side.

Che-Wei Lee et al. [11] proposed a lossless data hiding method based on histogram shifting, which employs a scheme of adaptive division of cover images into blocks to yield large data hiding capacities as well as high stegoimage qualities. The method is shown to break a bottleneck of data-hiding-rate increasing at the image block size of 8×8 , which is found in existing histogram-shifting methods. Four ways of block divisions are designed, and the one which provides the largest data hiding capacity is selected adaptively.

Sruthi et al. [12] this paper presents is a review on RDH reversible data hiding technique. This paper shows that there are difference methods like expansion, interpolation technique, prediction and sorting, histogram modification for data hiding which is now used in encrypted images to improve security. Different RDH algorithms have their own merits and no single approach is optimal and applicable to all cases. This paper is a comprehensive exploration of all the major reversible data hiding approaches and also presents a new method RDH by reserving room before encryption.

In Subhanya R.J et al. [13] presented the paper "Difference Expansion Reversible Image Watermarking Schemes Using Integer Wavelet Transform Based Approach". In this project, they present a new scheme of image watermarking to guard intellectual properties and to secure the content of digital images. It is an effective way to protect the copyright by image watermarking. The work concerns with the watermarking algorithm that embeds image/ text data invisibly into a video based on Integer Wavelet Transform and to minimize the mean square distortion between the original and watermarked image and also to increase Peak signal to noise ratio.

Here the message bits are hidden into gray/color images. The size of secret data/image is smaller than cover image. To transfer the secret image/text confidentiality, the secret image/text itself is not hidden, keys are generated for each gray/color component and the IWT is used to hide the keys in the corresponding gray/color component of the cover image. The watermarks are invisible and robust against noise and commonly image processing methods.

Xinpeng et al. [14] the encrypted image holds the hidden data and on decryption the respective image and the hidden data is recovered perfectly by using the encryption key.

Cancellaro et al. [15] the encryption system and water marking provides authentication for the data transmission of a dependent key transformation. The security of the dependent key system is increased.

III. IMPLEMENTATION SETUP TOOL

Mat lab Setup tool using millions of scientist's world and engineers' use of MATLAB to analyze and design the systems. The matrix-based language of mat lab is the world's natural or easy way to graphical present express computational mathematics. Built-in graphics make it easy to visualize and gain insights from data. Mat lab setup tool using desktop environment exploration and discovery. These Mat lab Setup tool tools and capabilities are all rigorously tested and designed to work together. Mat lab Setup tool helps you take your ideas beyond the desktop. You can run your analyses on larger data sets, and scale up to clusters and clouds. Mat lab Setup tool code can be integrated with other languages, enabling you to deploy algorithms and applications within web, enterprise, and production systems. Intel Processor, 4GB memory, and Window 8 Ultimate system. Here, this method implemented and simulating on MAT LAB 2014and for this work they use Intel dual core processor 1.836 GHz Machine and operating system window-xp. The Performance analysis of MATLAB (R2014a) i.e. used for this thesis Implementation of data mining provides processor optimized libraries for fast execution and computation and performed on input cancer dataset. It uses its IIT (just in time) compilation technology to provide execution speeds that rival traditional programming languages. It can also further advantage of multi core and multiprocessor computers, MATLAB provide many multi threaded linear algebra and numerical function. These functions automatically execute on multiple computational thread in a single MATLAB (R2014b), to execute faster on multicore computers. In this thesis, all enhanced efficient data retrieve results were performed in MATLAB (R2014b). It is the high level language and interactive background used by millions of engineers and scientists universal. It lets explore and visualize ideas and work together across different disciplines with signal and image processing, message and calculation of results. MATLAB (R2014b) provides implements to obtain, analyze, and picture data, allow you to get insight into your data in a division of the time it would take using spreadsheets or traditional programming languages. It can also document and share the results through plots and reports or as published MATLAB (R2014b) code. Matrix laboratory is a multi paradigm numerical compute condition and 4th invention programming language. It is developed by math work; MATLAB (R2014b) allows matrix strategy, plotting of function and data, implementation of algorithm, construction of user interfaces with programs. MATLAB (R2014b) is proposed mostly for statistical computing interactive environment for iterative exploration, design and problem solving, Mathematical function for statistics, filtering, numerical analysis and solving the equations. Database analysis and retrieval fine data in dataset. Development tools for improving code quality and maximizing performance. Tools for structure use with custom graphical interfaces. It has following functionality for data analysis Analyzing Data healthcare, Acquiring Data, Visualizing Data, text and documenting analysis. MATLAB (R2014b) is a high-level technical compute language and interactive environment for algorithm development, data visualization, records analysis, and numeric computation Mat lab is a software program that allows you to do data manipulation and visualization, calculations, math and programming. It can be used to do very simple as well as very sophisticated tasks. Database, analysis, visualization, and algorithm development. You can perform efficient data retrieve enhancement. Many functions in the toolbox are multithreaded to take benefit of multicourse and multiprocessor computers.

IV. RESULT ANALYSIS

Reversible digital image information hiding process and secure image information protected in kind of image histogram and information hiding into image exploitation bar graph shifting Techniques. Secure image and authentication image information.

(a) Experimentation 1: In resize tiger cover image 1 and resize Amazon data image 2 embedding both images and convert into histogram form using PADHM are minimum error as compare BHS but PADHM are more PSNR values as compare BHS. It is called our proposed method best as compare BHS.

(b)Experimentation2: In resize haythorpe mannum cover image1 and resize YouTube data image2 embedding both images and convert into histogram form using PADHM are minimum error as compare BHS but PADHM are more PSNR values as compare BHS. It is called our proposed method best as compare BHS.

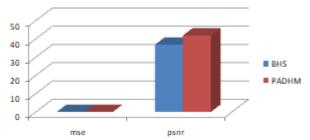


Figure 3 Performances Analysis case1 between BHS and PADHM base on MSE and PSNR.

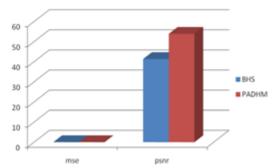


Figure 4 Performances analysis case 2 between BHS and PADHM base on MSE and PSNR

V. CONCLUSION

Digital image data process according to reversible image data histogram hiding techniques is performed. Reversible information hiding schemes for encrypted image with a less PSNR computation is analyzed, that consists of image cryptography, information activity and information extraction/ image recovery phases the initial pictures are encrypted by a cryptography strategy. Thus a study regarding a cryptography strategy is performed. Though a data or information hider doesn't know the initial content, he will infix the key information into the encrypted image. Reversible information hiding in encrypted pictures may be a new topic drawing attention as a result of the privacy protective necessities from cloud information management. Previous ways implement RDH in encrypted pictures by vacating area once cryptography, as against that is projected by reserving area before cryptography. Therefore the information hider will take pleasure in the additional area emptied get in previous stage to form data hiding method effort less. This methodology will profit of all ancient RDH techniques for plain pictures and reach wonderful performance while not loss of good secrecy. These novel methodologies are able to do real changeability, separate information extraction and greatly improvement on the standard of marked decrypted pictures. According to our proposed method comparison from existing technique and shows in the result that the proposed algorithm is more efficient in terms of performance as compared to previous technique so they can summarize the proposed technique is a good substitution for image data secure. The techniques are

classified supported PSNR values that outline the peak Signal to Noise ratio between the first plain image and therefore the encrypted image. MSE are less and PSNR more in show result.

REFERENCES

- [1]. Anagha Markandey, Prof. Pragati Patil, "A Review on Data Hiding Techniques in Encrypted Images", International Journal of Computer Trends and Technology, volume 4 Issue10, Oct 2013.
- [2]. T. Kalker and F. M. Willems, "Capacity bounds and code constructions for reversible data-hiding," in Proc. 14th Int. Conf. Digital Signal Processing (DSP2002), 2002.
- [3]. J. Tian, "Reversible data embedding using a difference expansion, "IEEE Transactions on Circuits and Systems for Video Technology, vol. 13, no. 8, pp. 890–896, 2003.
- [4]. H. J. Kim, V. Sachnev, Y. Q. Shi, J. Nam, and H. Choo, "A novel difference expansion transform for reversible data embedding", IEEE Transactions on Information Forensics and Security, vol. 3, no. 3, pp. 456–465, 2008.
- [5]. Z. Ni, Y. Shi, N. Ansari, and W. Su, "Reversible data hiding," IEEE Transactions on Circuits and Systems for Video Technology, vol. 16, no. 3, pp. 354–362, 2006.
- [6]. P. Tsai, Y. Hu, and H. Yeh, "Reversible image hiding scheme using predictive coding and histogram shifting," Signal Processing, vol. 89, no. 6, pp. 1129–1143, 2009.
- [7]. L. R. Mathew, A. C. Haran V., "Histogram Shifting based reversible data hiding", IJETT, pp. 482-485, 2014.
- [8]. Ashwind S, Ganesh K, Gokul R and Ranjeeth Kumar C, "Secure Data Transmission Using Reversible Data Hiding", International Journal of Computer Science and Information Technologies, Vol. 5 Issue 2 pp. 861-1863, 2014.
- [9]. Li, Ming, et al. "Reversible data hiding in encrypted images using cross division and additive homomorphism." Signal Processing: Image Communication 39 (2015): 234-248.
- [10].X. Zhang, "Separable reversible data hiding in encrypted image," IEEE Trans. Inf. Forensics Security, vol. 7, no. 2, pp. 826–832, Apr. 2012.
- [11].Che-Wei Lee1 and Wen-Hsiang Tsai1 "A Lossless Data Hiding Method by Histogram Shifting Based on an Adaptive Block Division Scheme" c River Publishers, 2010
- [12].Sruthi and Manoj Ray D, "A Review: Reversible Data Hiding Techniques", IOSR Journal of Computer Engineering, pp.16-21, 2014

- [13]. Subhanya R., Anjani Dayanandh N," Difference Expansion Reversible Image Watermarking Schemes Using Integer Wavelet Transform Based Approach". International Journal of Engineering Research and Applications (IJERA) ISSN: 2248-9622 International Conference on Humming Bird, 01st March, 2014.
- [14].Zhang, Xinpeng, "Reversible data hiding in encrypted image." IEEE signal processing letters, 255-258, 2011.
- [15].Cancellaro, Michela, "A commutative digital image watermarking and encryption method in the tree structured Haar transform domain." Signal Processing: Image Communication, 1-12, 2011.
- [16].Kai Chen ,Dawen Xu , Rangding Wang, and Shubing Su, "Separable Reversible Data Hiding in Encrypted Images Based on Two-Dimensional Histogram Modification", Security and Communication Networks, Volume 2018, Article ID 1734961, 14 pages ,7 February 2018.
- [17]. Zhang, Xinpeng, "Reversible data hiding in encrypted image." IEEE signal processing letters, 255-258, 2011.
- [18].Ya-Fen Chang and Wei-Liang Tai, "Histogram-based Reversible Data Hiding Based on Pixel Differences with Prediction and Sorting", KSII Transactions on Internet and Information Systems Vol. 6, NO. 12, Dec 2012.
- [19]. Cancellaro, Michela, "A commutative digital image watermarking and encryption method in the tree structured Haar transform domain." Signal Processing: Image Communication, 1-12, 2011.